

# Storage solutions for pallets



## Storage solutions for palletised products



# Which is the best solution for your facility?

There is no exact formula for determining the solution that best suits a company. However, there are factors that affect this choice. The ideal solution must fulfil the requirements and conditions of each specific case. You may already be familiar with the different pallet storage systems available on the market. The purpose of this catalogue is to describe the steps that can help you select the system that perfectly meets your needs. This requires you to know the following information:

- Number of pallets to be stored,
- Number of SKUs,
- Number of pallets per SKU,
- Space to be occupied,
- General operation (flow of goods),
- Available maintenance systems or the possibility of replacing them,
- Investment capacity.



The contents of this catalogue are divided into two parts:

- Direct-access systems
- High-density systems

Knowing the features and advantages of each system will help you to select the most appropriate solution for your warehouse.

### Direct access systems are

characterised by the pallets being next to a working aisle. This provides great accessibility to the pallet and maximum occupancy of all storage locations. However, it decreases the use of the available surface area. These solutions are best suited when there are many SKUs and few pallets per SKU.

**High-density systems** provide greater surface occupation and therefore maximum capacity. Nevertheless, direct access to pallets is lost. Additionally, some systems may offer low operational throughput and have a lower effective capacity, i.e., a larger number of empty locations. These systems are appropriate if there are few SKUs and many pallets per SKU.



Since in many cases it is necessary N to separate products according to g consumption criteria, your solution s may be a combination of different storage systems.

The final objective is to help generate business for your company. Competitiveness requires minimising investment and operational costs. This means that it is essential to implement the best solution with the shortest return on investment.

Mecalux offers the experience it has gathered over 50 years of creating storage solutions. Our technical and sales departments will help you find the solution to fulfil your requirements.



## Contents

Direct-access racking	6
Adjustable pallet racking	6
Adjustable pallet racking with reach trucks	7
Adjustable pallet racking with turret trucks	7
Adjustable pallet racking on mobile bases	8
Adjustable pallet racking with	
automatic trilateral stacker cranes	10
Automated adjustable pallet racking	
with single or double depth	12
High-density pallet racking	14
Drive-in pallet racking with two or three aisles	14
Push-back racking with trolleys or rollers	16
Pallet Shuttle system	18
Live pallet racking	20
Automated live pallet racking	21
Pallet Shuttle system with stacker cranes	
or transfer cars	22
Comparison of the different systems	24
Basic outline of solutions	26
Warehouse management system	28



## Systems with direct access to pallets



AISLES

Pallet racks are characterised by providing direct access to all stored pallets. This is true for both static racks and those on mobile bases.

### Adjustable pallet racking

- This is the most versatile system for any warehouse, although the number of storage locations may be lower than in other options. Aisles between racks have a width from 3,200 to 3,500 mm to allow forklifts to operate.
- It is used in facilities where many SKUs are handled with fewer pallets per SKU, as well as when there is a high turnover of goods.
- These racks are appropriate for multi-customer warehouses, storing very diverse products and pallets of different sizes.
- They are also recommended whenever picking operations are carried out directly from the rack, or in facilities used to store bulky products.
- They can also be used in small warehouses where products with high consumption rates do not account for a significant number of pallets. When combined with other systems, they are perfect for storing products with low and medium turnovers.
- ✓ **Double-deep racks** can also be installed in this system, although it is limited by the height of the racks and the weight of the pallets themselves.




✓ In addition to the advantages of pallet racking, the use of this system with reach trucks increases the **storage capacity**. Aisles are narrower (from 2,600 to 2,900 mm) and racks can be higher, increasing the use of space and the height of a given storage surface area.




### Adjustable pallet racking with turret trucks

- Turret trucks are used to handle loads in facilities with particulary high pallet racking (up to 15 m tall).
- These machines provide a substantial gain in storage volume, as they operate in even narrower aisles (from 1,500 to 1,800 mm), optimising the space and increasing the storage area.
- To boost efficiency and reduce labour costs, a turret truck can be replaced with an automatic trilateral stacker crane.



8 AISLES





### Adjustable pallet racking on Movirack mobile bases

- Racking is compacted so that a single working aisle can be used to access several aisles.
- This system can increase storage capacity by 80% to 120% compared to static racks, at the cost of less agile operation.
- It is applicable for facilities with a lower number of forklifts in operation.
- It is best suited for storing products with a low turnover (Citems), as well as goods that must remain static for some time or that are pending quality tests.
- It is ideal for small and medium-sized cold storage facilities, provided the warehouse is no taller than 11m.

It allows considerable and permanent energy savings, as only half of the warehouse volume must be refrigerated compared to a warehouse with static racks.

Image 2.1



Image 3.1



### Adjustable pallet racking with automatic trilateral stacker cranes

- ✓ The automation of the pallet racking system eliminates the need for operators to place the pallets in the racking.
- This system also provides a considerable increase in productivity.
- Other advantages include cost savings, streamlined operations and enhanced safety in the facility.
- Although it is true that an investment is required, the **return on investment** is quick.

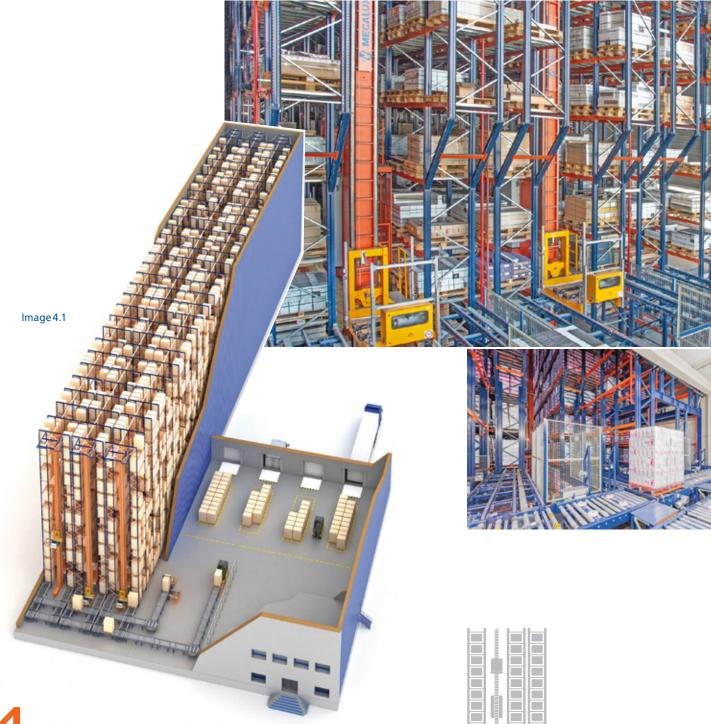


✓ If a double-length installation were a possibility, the cost per pallet stored would be less, as **the storage capacity would increase** with only a minor increment in the investment (image 3.2).

Êž

Image 3.2






### **Adjustable pallet** racking with stacker cranes

- If a considerably long and high **space** is available, it is advisable to install an automated solution. This provides the same storage capacity as an adjustable system, using less surface area and leveraging the height of the warehouse.
- ✓ The main advantage of this solution compared to a pallet racking system is the great increase in productivity obtained by automation, as well as improved management.
- Depending on the flows of movement in the warehouse, singleor double-deep racks can be set up. For quick and direct access to each pallet, single-depth racks are used (image 4.1), as all load units are located next to the aisle, simplifying the storage and retrieval process.

=			
-	T		
	din 1		
=			
-			

- ✓ Double-deep racks (image 4.2) provide a **considerable gain in** capacity, as the number of aisles and therefore of stacker cranes is reduced. This also implies a lower initial investment compared to the single-depth solution.
- ✓ Another difference between the two options is that single racks are best when there are many different SKUs, while doubledepth racks are ideal when there are several pallets with the same SKU.



 Although the initial investment in automated racking solutions is higher than for adjustable systems, a reduction in operating costs (maintenance units, personnel, etc.) is obtained quickly. The result is a rapid ROI.

## **High-density systems**

When it is necessary to maximise the use of the available space and store many pallets of the same SKU, high-density systems are ideal.

_		

# Drive-in pallet racking

✓ This is the simplest and least expensive of all compacting solutions. It consists of racking with lanes inside, where pallets are placed on support rails.

This system is perfect for storing many pallets of the same SKU (consumer products) and when specific turnover rules are not a priority.

The storage capacity is greater than in the pallet racking system, although more time is needed for each operation. Forklifts must enter the aisles to deposit the pallets. The deeper the aisle, the greater the storage capacity.

AISI F

 It is possible to install drive-in racks with different layouts, depending on the load management needs. Image 5.1

✓ Image 5.1 shows drive-in racking with three access aisles. This increases agility in handling due to the shallow depth of the aisles, although the use of more working aisles reduces the storage capacity.



In the case of image 5.2, the capacity increases considerably as only two working aisles are used and the space is maximised. This layout is appropriate for warehouses where the product turnover is low.

**NUMBER** 

Image 5.2

AISLES

 In addition, this is the most frequent system for storing many pallets per SKU and when the time the pallets remain in storage is not a priority.

Image 6.1



6

4 AISLES



# Push-back racking with trolleys or rollers

- ✓ This system differs from drive-in racking in that each level can house a different SKU. For this reason, it is useful when the products stored have medium consumption rates.
- This system allows shorter handling times, as the forklifts do not need to enter the aisles to retrieve or deposit the pallets.
- ✓ In a push-back racking system where pallets are placed on trolleys (image 6.1), it is possible to install levels of up to four pallets in depth. This allows easier access to the pallets.





### **Pallet Shuttle system**


- This solution has the same advantages as the push-back system with the added benefit that there is no limit to the depth of the aisles, which can exceed 40 m. Consequently, a greater storage volume and use of the space are obtained.
- It is the choicest in situations with high turnover rates, with mass entries and exits of the same product.
- ✓ For distributions with a single block of racking units and a single front aisle (image 7.1), a greater storage capacity−i.e., a higher number of locations−is achieved.

In this case, the effective capacity is high as there are several channels dedicated to a single SKU. This makes it suitable when there are few SKUs and many pallets per SKU. In addition, this option is perfect for providing **direct access to all channels** and optimising the path of the forklifts.


 Installations with racking on both sides of a central working aisle (image 7.2) will have a higher number of channels. These will be not as deep but allow more channels per SKU in addition to increasing the effective capacity.

Image 7.2

Image 7.1



Example of an installation with racking units on both sides of a working aisle (7.2).



- Another possible layout is to install a single block of racks with two access aisles, an input and an output aisle (image 7.3). This solution is appropriate for warehouses operating acording to the FIFO (first in-first out) method, where pallets arrive at one end and leave at the opposite end.
- This scenario provides the same storage capacity as the first option (7.1). The difference is that there is no interference between the forklifts that deposit the pallets and those that retrieve them.

If this option is selected, it is essential to **load and unload the aisles completely** to minimise the relocation of pallets in the channel.


This is the **perfect solution when the warehouse acts as a buffer** (a temporary storage area with short stays and full loads).





### Live pallet racking

- This gravity flow system is ideal for achieving a **perfect** product turnover. This makes it the optimal system for storing perishable goods as well as high-consumption products in continuous flow.
- There is a single SKU in each load aisle, allowing excellent stock control.
- The available space is optimised, achieving maximum capacity. Aisles of more than 20 m deep can be installed.
- Another factor to consider is the time saved in pallet retrieval. The easy location of stored products optimises forklift handling time.
- ✓ In addition, transit interferences are eliminated as the forklifts deposit and retrieve the pallets in different aisles. The image shows a storage system with two aisles, one for loading and one for unloading.
- The space saving, shorter manoeuvring times and virtual absence of maintenance allow a **quick return on investment** (in most cases, from two to three years).



벌벌		

# Live pallet racking with automatic stacker cranes

9

- Setting up live pallet racking with a stacker crane in the central aisle brings all the benefits of automation. These include a greater storage capacity compared to other high-density systems. This is achieved by the greater height and narrower width of the aisle.
- In fact, stacker cranes can be installed in all aisles, creating a fully automated solution.

This solution is recommended for products with high consumption rates, constant production and where turnover and cycles are essential. It can also be used as an intermediate buffer, located between production and dispatch areas. Image 10.1

	÷.		
	T		_
	ň.		
	l		

### Pallet Shuttle system with stacker cranes or transfer cars


10

- Installing the Pallet Shuttle system together with automated machines provides the advantages of full warehouse automation. It eliminates forklifts as well as their operators, replacing them with stacker cranes or transfer cars.
- There is a single central aisle in which the pallet enters and exits, thereby optimising the space available and achieving greater capacity.
- This solution is recommended when a considerable increase in productivity is required, moving many pallets/hour.
- ✓ The choice between a stacker crane or a transfer car will depend on the number of SKUs, the number of pallets per SKU or batch and the number of entry and exit movements.

**BES** 

 Comparing the two images (10.1 and 10.2) shows that the capacity attained in each of the solutions, in terms of number of pallets stored, is practically identical.

Image 10.2



- ✓ The essential difference between them is the number of pallets that a solution with transfer cars can move compared to one with stacker cranes. In the examples shown here, the transfer car system's potential is five times greater. This means that the Pallet Shuttle and transfer car combination on each level considerably increases the number of cycles.
- If an intermediate solution is required, this storage system can be served by two or three stacker cranes (image10.3). In this case, the aisles are not as deep, and the warehouse capacity is reduced. However, the **potential number of movements is doubled or tripled**.



Image 10.3

## Comparison of the different storage systems



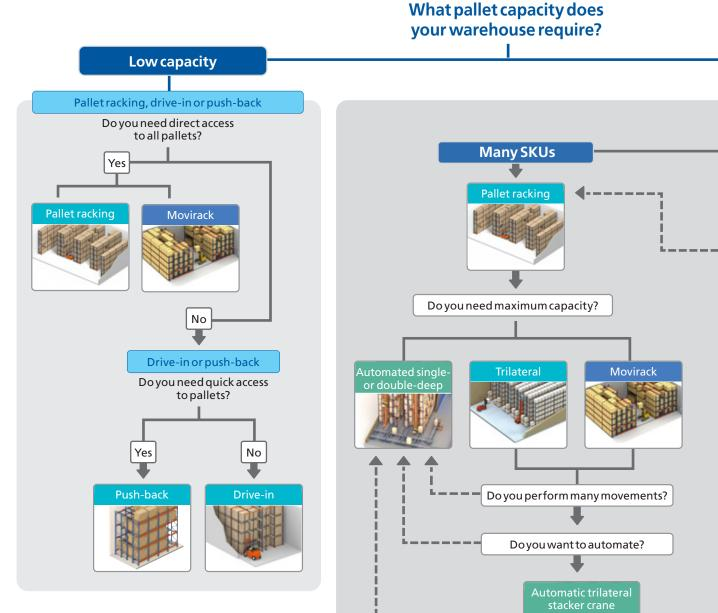
The following table shows a schematic comparison between the different pallet storage solutions and the factors that have a greater influence.

	Direct-access racking systems								
	Adjustable pallet racking	Adjustable pallet racking on mobile bases	Double-deep adjustable pallet racking	Adjustable pallet racking with narrow aisle	Automated adjustable pallet racking	Automated double-deep adjustable pallet racking			
Maximum use of surface area									
Maximum use of volume									
Access to any pallet									
Speed of access/ agility (movements per hour)									
Stock turnover	FIFO	FIFO	Relative FIFO	FIFO	FIFO	Relative FIFO			
Maximum height (m)	< 10 m	< 10 m	< 8 m	< 14 m	<45 m	< 45 m			
Aisle width (m)	2.20/3.50 m	3.00/3.50 m	3.00 m	1.55/1.80 m	1.55 m	1.55 m			
Initial investment									
Handling equipment (forklift)	Stacker, reach or counterbalanced	Reach or counterbalanced	Specific reach	Bilateral or trilateral stacker crane	Stacker crane	Stacker crane			



High-density racking systems									
Drive-in pallet racking	Push-back with trolleys	Push-back with rollers	Pallet Shuttle	Live pallet racking with rollers	Automated Pallet Shuttle	Automated live pallet racking with rollers			
LIFO	LIFO	LIFO	LIFO/FIFO	FIFO	LIFO	FIFO			
< 10 m	< 7.5 m	<7.5 m	< 10-15 m	< 14 m	<40 m	<40 m			
3.00/3.50 m	3.00/3.50 m	3.00/3.50 m	3.00/3.50 m	1.80/3.50 m	1.55 m	1.55 m			
Reach or counterbalanced	Reach or counterbalanced	Reach or counterbalanced	Reach, counterbalanced or trilateral	Reach, counterbalanced or trilateral	Stacker crane or transfer car	Stacker crane			





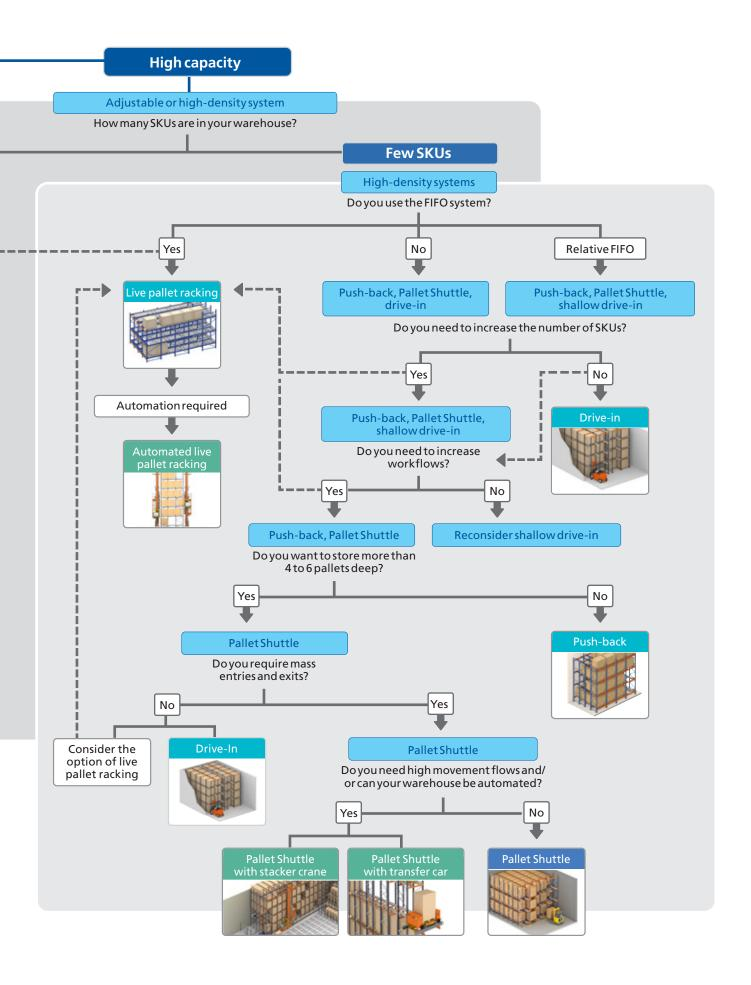
### Simplified chart for selecting the ideal solution for storing palletised goods

This chart shows the main information to be analysed when designing a warehouse. A series of questions on the storage capacity, movement flows and access to goods is used to arrive at a specific solution. For the solution to be optimal, it is necessary to follow all the steps carefully until the appropriate system is reached. If a solution is selected after discarding another, part of the optimisation may be lost.

Keep in mind that many of the concepts shown in the table are relative and must be evaluated with other factors, such as business volume, number of pallets per SKU and others. This will all depend on the logistics operations required in each warehouse.

Pallet racking solutions
Semi-automated solutions
Automated solutions


Do you need to use the full height?





# Easy WMS warehouse management system

### The brain of the facility



Easy WMS is a powerful, versatile, scalable and flexible software program that can manage a manually operated warehouse (paper- or radiofrequency-device-run), a mixed facility or a large automated warehouse with the same efficiency.

Use it to streamline physical product flows and document management, from warehouse inputs to dispatches, for guaranteed, full end-to-end traceability.

### Advantages

- > Real-time stock control
- > Lower logistics costs
- > Increased storage capacity
- > Reduced handling tasks
- > Error elimination
- > Accurate, high-speed picking
- > Adaptation to new e-commerce needs
- > Management of omnichannel operations
- > Fast ROI (in 12-18 months)



### Mecalux works with leading suppliers that attest to the quality, reliability and technical level of the Easy WMS platform:

ORACLE Partner



Microsoft Partner



### Interconnected solutions for your supply chain



Multi Carrier Shipping Software Automates product packaging, labelling and shipping. Coordinates direct communication between the warehouse and the various transport agencies.



Store Fulfillment Synchronises inventory and workflows to ensure optimal stock management between the central warehouse and the network of brick-and-mortar shops.



Marketplaces & Ecommerce Platforms Integration Synchronises the stock in the warehouse with the online catalogue in real time. Easy WMS automatically connects to the main digital sales platforms and marketplaces, e.g., Amazon, eBay and PrestaShop.



WMS for Manufacturing Facilitates traceability in manufacturing processes. Guarantees the continuous supply of raw materials to the production lines.



Supply Chain Analytics Software Analyses the thousands of pieces of data generated daily in a warehouse, allowing managers to make strategic decisions based on the real throughput of operations.



3PL Warehouse Managemment Software Manages billing between a 3PL and its customers. A dedicated access platform

provides information on stock condition and how to place orders or request customised shipments.



Yard Management System Supervises the movement of vehicles in the yard at the warehouse or distribution centre. Optimises loading dock operations to improve vehicle flow and avoid bottlenecks with inbound and outbound goods.



Labor Management System (LMS) Maximises operational productivity. It objectively measures operator throughput, detecting opportunities for improvement for the company.



Warehouse de Slotting Software Optimises slotting management in the warehouse. It determines the optimal slotting for each SKU based on a set of predetermined rules and criteria (historic, current and future demand).

### **Easy WMS in the cloud**

- » Lower initial investment since in-house servers are not needed.
- » Faster, simpler implementation.
- » Easier, more affordable technical support and maintenance. Total security with Microsoft Azure.
- » Software version up-to-date at all times.
- » Maximum availability to guarantee business continuity.
- » Fees adapted to the needs of each business.



#### MECALUX IN THE 2023 GARTNER<sup>®</sup> MAGIC QUADRANT<sup>™</sup> FOR WMS

Gartner does not endorse any vendor, product or service depicted in its research publications, and does not advise technology users to select only those vendors with the highest ratings or other designation. Gartner research publications consist of the opinions of Gartner's research organisation and should not be construed as statements of fact. Gartner disclaims all warranties, expressed or implied, with respect to this research, including any warranties of merchantability or fitness for a particular purpose. GARTNER and MAGIC QUADRANT are a registered trademark and service mark of Gartner, Inc. and/ or its affiliates in the U.S. and internationally and is used herein with permission. All rights reserved.



## **International presence**









HEAD OFFICE - SPAIN - Silici, 1 - 08940 Cornellà de Llobregat - Barcelona Tel. +34 932 616 913 – info@mecalux.com – mecalux.com

### EUROPE

BELGIUM Tel. +32 2 346 90 71 info@mecalux.be mecalux.be

#### **CZECHIA**

Tel. +420 222 524 240 info@mecalux.cz **mecalux.cz** 

#### CROATIA

Tel. +386 41 379 122 pisarna@mecalux.com **mecalux.hr** 

#### FRANCE

Tel. +33 01 60 11 92 92 info@mecalux.fr **mecalux.fr** 

### GERMANY

Tel. +49 (0) 2133 5065 0 info@mecalux.de **mecalux.de** 

### ITALY

Tel. +39 02 98836601 info@mecalux.it **mecalux.it** 

#### NETHERLANDS

Tel. +31 208 08 30 96 info@mecalux.nl **mecalux.nl** 

#### POLAND

Tel. +48 32-331 69 66 info@mecalux.pl **mecalux.pl** 

PORTUGAL Tel. +351 21 415 18 90 info@mecalux.pt mecalux.pt

#### ROMANIA Tel. +40 753 098 246 romania@mecalux.com mecalux.ro

SLOVAKIA Tel. +421 220 545 117 obchod@mecalux.com mecalux.sk

#### SLOVENIA

Tel. +386 41 379 122 pisarna@mecalux.com **mecalux.si** 

#### TURKEY

Tel. +90 216 706 10 15 info@mecalux.com.tr **mecalux.com.tr** 

### UNITED KINGDOM

Tel. +44 0121 3336 602 info@mecalux.co.uk **mecalux.co.uk** 

#### AMERICA ARGENTINA

Tel. +54 (11) 4006-4444 info@mecalux.com.ar **mecalux.com.ar** 

BRAZIL Tel. +55 19 3809-6800 info@mecalux.com.br mecalux.com.br

#### CHILE

Tel. +56 (2) 2827 6000 info@mecalux.cl **mecalux.cl** 

### COLOMBIA

Tel. +57 1 488 1803 info@mecalux.com.co **mecalux.com.co** 

#### MEXICO

Tel. +52 800 030 0185 info@mecalux.com.mx mecalux.com.mx

#### URUGUAY

Tel. +598 2683-8879 info@mecalux.com.uy mecalux.com.uy

#### USA

Tel. 1-877-632-2589 info@interlakemecalux.com **interlakemecalux.com** 



